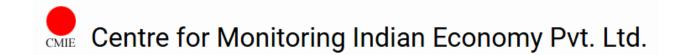
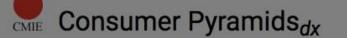


How to access and use Consumer Pyramids dx

Consumer Pyramids_{dx}

Step 1: Visit https://consumerpyramidsdx.cmie.com/





Step 2: Register and Login

How We Do It Papers Partnerships Webinars

Request for Subscription Login

Surveyed over 236,000

households

A fast-frequency

People of Indiadx

The People of India database provides a moving kaleidoscope of the attributes and peculiarities of the Indian people.

consumer Pyramids	s Household Survey household well-being in India	Wave in progress	Sep-De 2021
User Login	×	Response rate (%)	3-wave a 69.89
Enter username		Updated or	n: Sep 23 2021 6:
Enter password		n household	ds
Enter password Login Forgot Password Reg		Consumption Pyr	



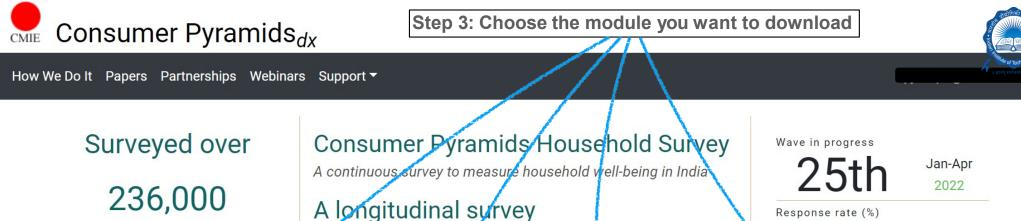
To access any database of CMIE users need to register themselves with CMIE

For registration kindly click on the link below

https://register.cmie.com

After Registration, you will receive a mail from 'p.intimation", which contains the user ID and Password for CMIE login.

Jsername *	Can only contain	n a-z,0-9 and _(underscore)	
Email*	Email		
Confirm Email *	Confirm Email		
Title*	Sele 🗸		
	First Name*	Middle Name	Last Name*
Name*	First Name	Middle Name	Last Name
Word Verification*	76323	Enter Number	



households

large panel of sample households surveyed repeatedly over time

A fast-frequency survey

survey conducted comprehensively thrice every year

Response rate (%)

3-wave avg. 71.44

Updated on: Jan 8 2022 6:00AM

A fast-frequency portrayal of living standards of Indian households

People of India_{dy}

The People of India database provides a moving kaleidoscope of the attributes and peculiarities of the Indian people.

Aspirational Indiadx

Explore household assets and amenities, household sentiments, their perceptions and decisions regarding purchase of assets or to make investments.

Income Pyramids_{dx}

Enables the study of seasonality of household incomes, volatility of incomes, growth in incomes, changing composition of household incomes and a lot more.

Consumption Pyramids_{dy}

Consumption Pyramids fills a serious gap in the official Indian statistical system. It delivers fast-frequency data on consumption expenditure of households.



Step 4: Click Data Download



How We Do It Papers Partnerships Webinars Data Download Support -

Data on 1.25 mln people

since 2014

People of India_{dx}

Delivers record-level data on over a million people

Fast-frequency longitudinal survey

Three comprehensive surveys of same sample every year

Tracks attributes over time

Every person in database uniquely identified across surveys

Unemployment rate (%)

7.5

Labour participation rate (%)

40.6

30-day moving average as of Jan 11 2022

A moving kaleidoscope of the attributes of Indian people

Identity

The People of India database provides information on individual members of the sample households. It includes for each member, identity information such as gender, age, marital status, relation with household head, education, state-of-origin, religion and caste. It also

Employment

The database provides detailed data on occupation, nature of occupation and industry of operation. It provides data on employment / unemployment status, duration of employment / unemployment status, type of employment in terms of being full-time or part-time,

Time-use

People of India offers a fairly detailed view of the way Indians spend their time in terms of work and leisure. Time spent on work is distinguished between work for family and work for employer, as an unpaid trainee or as a volunteer. Time on leisure is captured in

Health and finance

This database captures selfdeclared health status, medication and hospitalisation of individual members of the sample households. It provides information on whether members of the households have access to bank accounts, demat accounts,

Consumer Pyramids_{dx} People of India_{dx}

Step 5: Download data



How We Do It Papers Partnerships Webinars Data Download Support 🔻

Wave	Click on desired Wave and Format to Download	Sample	Responses
Sep-Dec 2021	CSV TXT	877,049	669,103
May-Aug 2021	CSV TXT	876,006	584,287
Jan-Apr 2021	CSV TXT	867,822	645,938
Sep-Dec 2020	CSV TXT	859,608	616,485
May-Aug 2020	CSV TXT	855,808	383,592
Jan-Apr 2020	CSV TXT	854,355	557,729
Sep-Dec 2019	CSV TXT	851,786	724,904
May-Aug 2019	CSV TXT	848,874	723,458
Jan-Apr 2018	CSV TXT	809,128	688,712
Sep-Dec 2017	CSV TXT	797,626	646,249
May-Aug 2017	CSV TXT	758,511	632,453

Consumer Pyramids_{dx} People of India_{dx}

How We Do It Papers Partnerships Webinars Data Download Support -

Sr. No.	Title	All documentation	Date	Section	
1	Survey Design and Sa	mple	17 Nov 2020	Survey Design	
2	Sample Survival & Response Rate		12 Mar 2020	Survey Design	
3	Weights	If you still have questions, you can always ask us.	11 Nov 2020	Survey Design	
4	Member Roster	We are committed to responding to your	14 Feb 2021	Survey Design	ß
5	Survey Execution	queries within one business day.	17 Mar 2020	Survey Execution	ß
6	CPHS execution durin	g the lockdown of 2020	19 Aug 2020	Survey Execution	
7	The Questionnaire		31 Mar 2020	Questions & Indicators	ß
8	Data-capture Screens		17 Mar 2020	Questions & Indicators	Lis
9	Description of indicators		12 Mar 2020	Questions & Indicators	Lis
10	Gender & Age		18 Sep 2021	Questions and Indicators	đ
11	Adding Custom Questions to Consumer Pyramids Household Survey		03 Apr 2020	Questions & Indicators	ß
12	Household Groups		27 Jul 2020	Classifications	園
13	Declaration of Confide	entiality of Respondents	14 Dec 2020	Services	R

CMIE Consumer Pyramids_{dx} People of India_{dx}

How We Do It Papers Partnerships Webinars Data Download Support -

Sr. No.	Title	Admin Seek Clarifications	Date	Section	
1	Survey Design and Sample	Alerts	17 Nov 2020	Survey Design	ß
2	Sample Survival & Response Rate	Feedback	12 Mar 2020	Survey Design	ß
2	Weighte	FAQs	11 Nov 2020	Survey Design	
4	Member Roster		14 Feb 2021	Survey Design	
5	Survey Execution		17 Mar 2020	Survey Execution	
6	CPHS execution during the lockdown o	f 2020	19 Aug 2020	Survey Execution	
7	The Questionnaire		31 Mar 2020	Questions & Indicators	
8	Data-capture Screens		17 Mar 2020	Questions & Indicators	Lis
9	Description of indicators		12 Mar 2020	Questions & Indicators	List
10	Gender & Age		18 Sep 2021	Questions and Indicators	
11	Adding Custom Questions to Consumer Pyramids Household Survey		03 Apr 2020	Questions & Indicators	ß
12	Household Groups		27 Jul 2020	Classifications	
13	Declaration of Confidentiality of Respor	ndents	14 Dec 2020	Services	



How We Do It Papers Partnerships Webinars Support -



	List of research papers		
	published using CPdx	Show: All Papers	~
How Comparable Are Indias Labour Market Surv Rosa Abraham, Anand Shrivastava January 2022	eys?		
Inequality In India Declined During COVID Anup Malani, Arpit Gupta, Bartek Woda December 2021			
COVID-19 and Period Products Usage Among Me Karan Babbar, Pritha Dev IIMA Working Paper November 2021	enstruating Women in Urban and Rural India		
Securing the Future - Strategizing Child Developr Arnab Mukherji Indian Public Policy Review November 2021	nent in Karnataka in the Aftermath of COVID-19		
Unemployment and Household Spending in Rura Manavi Gupta, Avinash Kishore Journal of Development Studies, Taylor & Francis	I and Urban India: Evidence from Panel Data s Journals October 2021 RePEc Journal Rank : 144		
But Clouds Got in My Way: Bias and Bias Correct Ayush Patnaik, Ajay Shah, Anshul Tayal, Susan T October 2021	ion of VIIRS Nighttime Lights Data in the Presence of Cl homas	louds	
Distribution of Self-Reported Health in India: The Ila Patnaik, Renuka Sane, Ajay Shah, S. V. Subran September 2021			0
Targeted Interventions: Consumption Dynamics	and Distributional Effects		

Anindya S. Chakrabarti, Abinash Mishra, Mohsen Mohaghegh





Thank you!!!